nmqwertywionaedfahiklzycyhnmqwer User Guide ABC-Update V2.2.2 install Windows Updates on demand Simple as your first ABC Flexible as an alphabet pasdfghj November 2019 ABC-Deploy.Com klzxcvbriniqwertyuropasurgnjklzxcvbn

vbnmqwertyuiopasdfghjklzxcvbnmrty uiopasdfghjklzxcvbnmqwertyuiopasdf ghjklzxcvbnmqwertyuiopasdfghjklzxc

ABC-Update User Guide

Table of Contents

What it is and why you might like it	3
Requirements	3
Downloads	3
Feedback	3
The GUI Version	4
Selecting the basics	4
Select what to Report / Install / Uninstall	5
eMail and logging options	6
Select computers for update	7
Schedule in a Service Window	8
Watching ABC-Update as it updates computers	9
The Command Line version	10
Examples	11
Uninstalling Updates	14
Filter options	15
Filtering by Category	15
Filtering by KB number	15
Filtering by Type	15
Filtering by Name / Title	16
Filtering by Date	16
Filtering by query string	17
Controlling reboots and reboot loops	17
Logging	17
eMail status	18
eMail example	18
Exit actions	19
Return Codes	19
When used together with ABC-Deploy	20

What it is and why you might like it

ABC-Update is a freeware tool from ABC-Deploy. The tool contains a GUI version to push patches to networked computers, and a command line utility for the scripting guys.

ABC-Update connect to MS Update servers, or own managed server (WSUS), and optionally download and install or uninstall update categories of choice.

You can do things like schedule activity to an off hours service window, control reboot loops and allow users to keep using their computers. Windows 10 feature upgrades can be treated as normal updates.

SysAdmins with responsibility of patching Windows servers and endpoints often face a few frustrations with MS Update or WSUS. One such is that we want the ability to get these updates installed NOW, when we want, where we want, not when Automatic Update Services decides to.

Another frustration among many admins is that the "Automatic Updates Service" since Vista is such a performance hog. Often severely slowing down the end user experience even hours before patch installations begin, and therefore we use ABC-Update to schedule patch activity off office hours. And many of us share the need to easily see which updates are installed or missing without having to manually be clicking through windows.

This gap between what Microsoft is offering out of the box, and what many admins really want is what the ABC-Update tool is made to fill.

Requirements

Tested with all Windows versions since Windows XP
.Net Framework V2.0 or higher are required for the clients
.Net Framework V4.5 or higher are required for the GUI version
Microsoft Automatic Update Service must not be disabled at client

Downloads

The tool: Http://abc-deploy.com/files/ABC-Update.zip
User Guide: Http://abc-deploy.com/files/ABC-Update.pdf
EULA: Http://abc-deploy.com/files/ABC-Update-EULA.pdf

Feedback

Your personal feedback, positive, negative and your ideas to improve the product are always welcomed. Pls. write to ABC-Update@ABC-Deploy.Com

The GUI Version

Selecting the basics

Update Source:

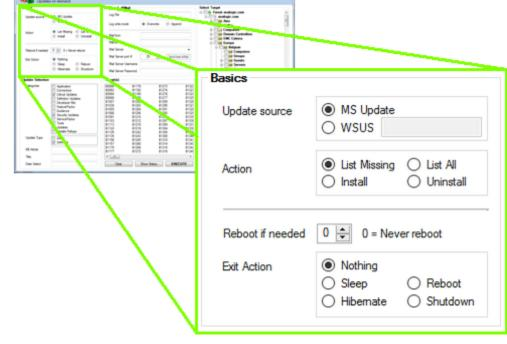
MS Update is Microsoft servers on the Internet. WSUS will be your own managed server as registered for clients by Group Policy. Also possible to type URL path of WSUS server and port to use.

Example

http://server.domain.com#8530

Action:

Uninstallation only works with updates which have been installed from a WSUS. This is a limitation of MS Update. If you try to uninstall updates that is installed from MS Update it only gives the error code 0x80240028 - WU_E_UNINSTALL_NOT_ALLOWED If you need to uninstall such updates use the Dism.Exe utility available from Windows 7



Reboot Loops:

This switch control reboots after installations or uninstalls. A value higher than 0 will install updates and reboot if needed by any of the installations. After each successful update and reboot ABC-Update start again and continue execution, until max reboot count is reached, or until all updates are installed.

Exit Action:

When the program has finished (Maybe after a series of reboots) you can control what the ABC-Update tool should do next.

Select what to Report / Install / Uninstall

Categories: Combination of "Critical" and "Security" is what MS would refer to as "Important" updates. Update Type: MS Updates comes in two flavors Update Selection Most users would prefer to get Categories Application drivers from other sources and only Connectors patch software. Critical Updates Definition Updates Developer Kits Feature Packs **KB** Article Guidance Each update has a number in the Security Updates MS Knowledge Base library. And we can Service Packs filter on these numbers. Tools Accept a comma separated list of KB numbers Updates Update Rollups Like: KB2631813,KB2231652,KB2243533 Win10 Feature Upgrades Update Type Use a "-" sign in front of a KB number to exclude updates Driver ✓ Software Like: - KB2631813 **KB** Article Title Title: Updates can also be selected by title. Date Select * Matches anything % Matches one character

Comma separated list is accepted Like: *.NET*,*Microsoft Office*2010*

Matches one digit

Use a "-" sign in front of a title pattern to exclude updates with this title match Like: -*SilverLight*

Date Select:

Some of us do not want to install the latest updates. With ABC-Update you can select updates based on a date interval. Like for instance "all updates more than 30 days old"

Format: From-To
Default *,*

Meaning all

Examples

*,dd.mm.yyyy from anytime to dd.mm.yyyy
dd.mm.yyyy,Now from dd.mm.yyyy to Now
dd.mm.yyyy,-30 from dd.mm.yyyy to 30 days ago

eMail and logging options

Log File:

ABC-Update can log all activity to a file on the client. Logging also works in the cases where you use ABC-Update to control a reboot loop then the log file will contain data from all iterations.

Log write mode:

Choose to append or overwrite

Mail options:

ABC-Update can send status eMails when finished.

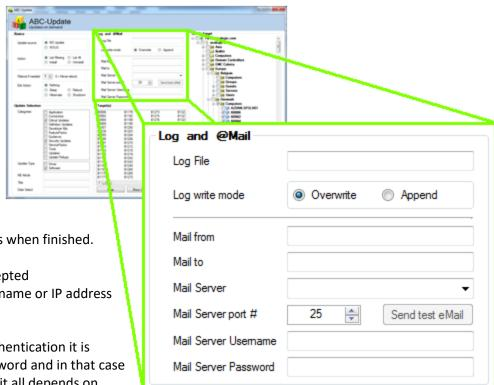
Mail to: Comma separated list accepted

Mail server: Sending SMTP server name or IP address

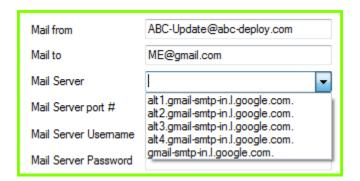
Port #: Port 25 is default

If sending SMTP server require authentication it is possible to specify username/password and in that case port 587 would often be used, but it all depends on

the SMTP server used for mail delivery.



Choice of SMTP server tell the client where it should deliver the eMail, it can be a smarthost on the network or any other SMTP server where the client have access and which is willing to deliver the eMail. Click the "down" arrow to see a list of possible choices found from the "To Address" in the DNS system while this will work for most clients there might be local policies and restrictions enforced that require another SMTP server.



Showing SMTP servers to choose from Found by looking up MX records for the send to domain

Select computers for update

Computers for updating can be selected from Windows AD, from files or typed directly.

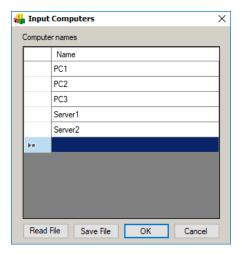
This is you AD browser to select computers for updating.

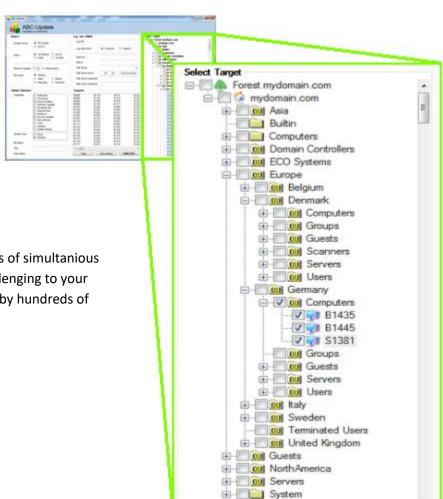
Clicking an OU which will select all computers in the OU, or even the entire domain can be selected.

While this might include quite many computers it is not a problems to

ABC-Update who can easily handle hundreds of simultanious remote update sessions but it might be challenging to your network or to the WSUS if it get hammered by hundreds of simultanious update operations.

Or click the "input" button to write name of targets. Named targets can be saved to a file for later use, and you can read targets from files.





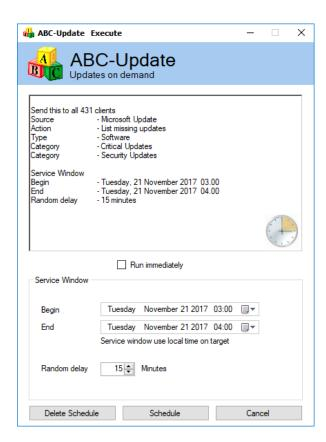
Users

Schedule in a Service Window

For systems that you cannot patch or reboot during work hours it is practical to schedule updates and reboots during night time. Use ABC-Update to define a service window and kick off operations to only run only in that timespan.

As sysadmins we are used to perform critical tasks on servers in the middle of the night, but why not stay in bed and let ABC-Update perform scheduled updates and reboots, and wake up in the morning to check your emails and logs.

Scheduled update tasks are not appropriate for every situation. Some updates or reboots might be too critical to be executed without manual oversight and you will always need to be prepared for something to go wrong. We all experienced servers not starting after a reboot due to some unpredicted error. It might be a nasty hardware error that only shows at the reboot, or an update might show unpredicted negative side effects. However, assuming you've decided that you want to run updates/reboots in the middle of the night, here's how you can do it with ABC-Update.



The scheduled tasks will run at the designated time.

Scheduling is only available in the GUI version, users of the command line version must schedule the execution themselves.

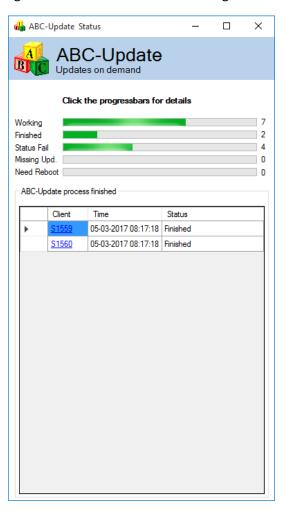
Delete Schedule

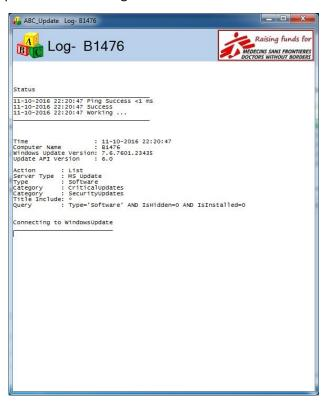
Button "Delete Schedule" is used to delete any saves schedules created by ABC-update at the selected machines.

Watching ABC-Update as it updates computers

When targets are selected and the program is kicked off to run at remote PCs then we see a new information window where the process of pinging, starting and executing at the remote locations can be followed. For each step it is easy to see what happens, and when clicking a machine name anywhere in the program we get access to a live log window for that machine where the complete process can be followed in further details.

Live log window from a machine searching for missing updates and installing





The Command Line version

Run without parameters to list all missing relevant updates from MS Update For syntax information use - ABC-Update.exe /?

```
ABC-Update.exe v2.2.2
List and Install updates from MSUpdate or from managed Server (WSUS)
Documentation: Http://abc-deploy.com/files/ABC-Update.Pdf
Copyright (C) ABC-Deploy - Http://abc-deploy.com
Usage:
ABC-Update.exe
Default is to list applicable but missing updates from MSUpdate
      [/A:] Action
Default List
      List | Install | Uninstall

[/S:] ServerType
Default MSUpdate
     [/S:] Serveriype
Default MSUpdate
WSUS | MSUpdate
Optional specify WSUS server /S:WSUS=http://myserver.mydomain.com:8530
[/R:] Reboot If Needed (Y/N) | Number
Default N
                 /R:Y to allow one reboot if needed same as /R:1
/R:number to allow "count" reboots. Example /R:3
      [/Q:] Query String
Default IsHidden=0 AND IsInstalled=0
     Default IsHidden=0 AND IsInstalled=0
[/T:] Type
Default Type='Software'
Comma separated list of update types to include
/T:Driver or /T:Software or /T:Driver,Software
[/C:] Category(s)
Default include all categories
Comma separated list of Category Names to include
Valid Names:
Application
Connectors
                        Connectors
CriticalUpdates
                        DefinitionUpdates
                        DeveloperKits
FeaturePacks
Guidance
SecurityUpdates
                        ServicePacks
                        UpdateRollups
                         Updates
      Use a "-" sign in front of KB number to exclude an update
[/N:] Name / Title
Default include all titles
Comma separated list of Update Titles to include or exclude
Use a "-" sign in front of Update Title to exclude an update
* Anything
% One character
* One digit
                   One digit
      # One digit
[/D:] Date Interval of update
Default *,* Meaning all
Format: From-To
*,dd.mm.yyy from anytime
dd.mm.yyyy,Now from dd.mm.y
                                                        from anytime to dd.mm.yyyy from dd.mm.yyyy to Now from dd.mm.yyyy to 30 days ago
                 dd.mm.yyyy,-30
      [/Log:]
                 :]
Filename for logging textual output
File is overwritten if already exist
      [/Log_Append:]
Filename for logging textual output
Log data is appended to file
      [/MailTo:]
                Po:]
eMail address to receive status when finished
Comma separated list accepted
      [/MailFrom:]
eMail address to use as originator of status eMails
[/MailServ:]
                 Sending SMTP server name or IP address
                 Optional specify port number smtp.mydomain.com:25 (Port 25 is default)
     [/MailUser:]
SMTP Username (If sending SMTP server require authentication)
      [/MailPud:]
SMTP Password (If sending SMTP server require authentication)
[/Exit:]
Exit Action
Default "Nothing"
                Valid actions: Nothing | Logoff | Sleep | Hibernate | Restart | Shutdown
Examples:
     \label{eq:ABC-Update} \mbox{\sc ABC-Update.exe} \\ \mbox{\sc Default is to list applicable but missing updates from MSUpdate} \\
     ABC-Update.exe /S:WSUS
List applicable but missing updates from WSUS server
     ABC-Update.exe /S:WSUS /A:Install /R:N
Install all applicable but missing updates from WSUS Server
      No reboot
     ABC-Update.exe /S:WSUS /A:Install /R:3 /C:SecurityUpdates
Install all applicable but missing SecurityUpdates from WSUS server
Reboot if needed - Max 3 times
      ABC-Update.exe /S:WSUS /A:UnInstall /R:N /K:KB2585542,KB2631813
Uninstall two specific updates installed from WSUS Server
      No reboot
      ABC-Update.exe /S:WSUS /Q:IsHidden=0
      Hact-Opdate.exe 75:MSD5 /gitshidden=0
List all applicable updates from WSUS server.
Both Installed and not installed updates
Valid actions: Nothing | Logoff | Sleep | Hibernate | Restart | Shutdown
```

Examples

List all missing relevant updates from MS Update ABC-Update – Default is to list from MS Update

List all relevant missing updates from WSUS server Output from: ABC-Update /S:WSUS

Optionally specify WSUS server to use if you want to override client default.

For example, enter http://wsusServer[:port], where wsusServer is the name of the WSUS server, and port is the port number if the WSUS server uses a port other than port 80. Port 8530 is the most used port for WSUS.

```
_ D X
Administrator: C:\Windows\system32\cmd.exe
C:\>ABC-Update /S:WSUS
                                                                          : 24-03-2015 08:12:24
Computer Name : FLEMMING-1
Windows Update Version: 7.6.7600.320
Update API Version : 6.0
Action
                                   : List
Server Type: WSU
   itle
                                     : Type='Software' AND IsHidden=0
Connecting to WSUS
                                               Update for Windows 7 for x64-based Systems (KB982018)
Security Update for Microsoft .NET Framework 3.5.1 on Windows 7 and Windows Server 20 MSXML 6.0 RTM Security Update (925673)
Update for Microsoft Visual Studio 2010 Service Pack 1 (KB2635973)
Security Update for Microsoft Visual C++ 2005 Service Pack 1 Redistributable Package Security Update for Microsoft Visual C++ 2008 Service Pack 1 Redistributable Package Security Update for Microsoft Visual C++ 2010 Service Pack 1 Redistributable Package Microsoft Security Essentials Client Update Package - KB2285652 (2.0.657.0)
Security Update for Microsoft Visual Studio 2010 Service Pack 1 (KB2645410)
Security Update for Microsoft .NET Framework 3.5.1 on Windows 7 and Windows Server 20 Update for Windows 7 for x64-based Systems (KB2719857)
              Installed
              Installed
Installed
              Installed
Installed
              Installed
            Installed
Installed
Installed
Installed
```

List, download and install all missing updates of type Software from WSUS. No reboot ABC-Update.exe /S:WSUS /A:Install /Q:IsInstalled=0 /T:Software

```
_ D X
Administrator: C:\Windows\system32\cmd.exe
C:\>ABC-Update.exe /5:WSUS /A:Install /Q:IsInstalled=0 /T:Software
Time : 24-03-2015 0
Computer Name : FLEMMING-1
Windows Update Version: 7.6.7600.320
Update API Version : 6.0
                                      : 24-03-2015 08:16:29
                  : Install
Action
Server Type: WSUS
Type : Software
Type
Title
Query
                   : Type='Software' AND IsInstalled=0
Connecting to WSUS
                         Security Update for Microsoft Visual C++ 2010 Service Pack 1 Redistributable Package
Update for Windows 7 for x64-based Systems (KB3014406)
Security Update for Windows 7 for x64-based Systems (KB3019215)
Definition Update for Microsoft Security Essentials - KB2310138 (Definition 1.195.92.
       Missing
       Missing
       Missing
       Missing
Build collection of updates to download:
       Adding: Security Update for Microsoft Visual C++ 2010 Service Pack 1 Redistributable Package (KB
Adding: Update for Windows 7 for x64-based Systems (KB3014406)
Adding: Security Update for Windows 7 for x64-based Systems (KB3019215)
Adding: Definition Update for Microsoft Security Essentials - KB2310138 (Definition 1.195.92.0)
Downloading 004 updates...
       Download Result: Succeeded 
Successfull downloads:
       001 Security Update for Microsoft Visual C++ 2010 Service Pack 1 Redistributable Package (KB2565 002 Update for Windows 7 for x64-based Systems (KB3014406) 003 Security Update for Windows 7 for x64-based Systems (KB3019215) 004 Definition Update for Microsoft Security Essentials - KB2310138 (Definition 1.195.92.0)
004 Updates will be installed now
       Start
                  : 001/004
                      Security Update for Microsoft Visual C++ 2010 Service Pack 1 Redistributable Package (K
       Title
       Status
                      Succeeded, Reboot needed
       Start
                      002/004
                      Update for Windows 7 for x64-based Systems (KB3014406)
Succeeded, Reboot needed
003/004
       Title
       Status
       Start
Title
                      Security Update for Windows 7 for x64-based Systems (KB3019215)
Succeeded, Reboot needed
       Status :
       Start
                      004/004
       Title : Definition
Status : Succeeded
                      Definition Update for Microsoft Security Essentials - KB2310138 (Definition 1.195.92.0)
Status
Successes
                                4
                                 ó
Failures
Reboot requests:
                                                -111
```

List and install all missing Security Updates from WSUS. Reboot if needed ABC-Update.exe /S:WSUS /A:Install /R:Y /C:SecurityUpdates /Q:IsInstalled=0

```
_ _ _ X
C:4.
C:\>
C:\>ABC-Update.exe /S:WSUS /A:Install /R:Y /C:SecurityUpdates /Q: IsInstalled=0 AND isAssigned=1
Windows Update Version: 7.5.7601.17514
Update API Version: 6.0
Action : Install
Server Type: WSUS
Query : Type='Software' AND IsInstalled=0 AND isAssigned=1
Category : SecurityUpdates
Query
Category
Connecting to WSUS
                                        Security Update for Windows 7 for x64-based Systems (KB2631813)
Security Update for Windows 7 for x64-based Systems (KB2585542)
Security Update for Windows 7 for x64-based Systems (KB2690533)
Security Update for Windows 7 for x64-based Systems (KB2620704)
           Missing
          Missing
Missing
Missing
Build collection of updates to download:
          Adding: Security Update for Windows 7 for x64-based Systems (KB2631813) Adding: Security Update for Windows 7 for x64-based Systems (KB2585542) Adding: Security Update for Windows 7 for x64-based Systems (KB2690533) Adding: Security Update for Windows 7 for x64-based Systems (KB2620704)
Downloading updates...
          Download Result: Succeeded
Successfull downloads:
1> Security Update for Windows 7 for x64-based Systems
2> Security Update for Windows 7 for x64-based Systems
3> Security Update for Windows 7 for x64-based Systems
4> Security Update for Windows 7 for x64-based Systems
                                                                                                                                                              (KB2631813)
(KB2585542)
(KB2690533)
                                                                                                                                                               (KB2620704)
Updates will be installed now
          Start : Security Update for Windows 7 for x64-based Systems (KB2631813)
Status : Succeeded, Reboot needed
Start : Security Update for Windows 7 for x64-based Systems (KB2585542)
Status : Succeeded, Reboot needed
Start : Security Update for Windows 7 for x64-based Systems (KB2690533)
Status : Succeeded, Reboot needed
Start : Security Update for Windows 7 for x64-based Systems (KB2620704)
Status : Succeeded, Reboot needed
Booting in 30 sec.
C:\>
```

Uninstalling Updates

The /A:Uninstall option uninstalls updates.

For example, to uninstall KB2631813 and KB2631414 ABC-Update.exe /A:Uninstall /S:WSUS /K: KB2631813,KB2631414

Uninstallation only works with updates which have been installed from a WSUS. This is a limitation of MS Update. If you try to uninstall updates that is originally installed from MS Update it only gives the error code 0x80240028 - WU_E_UNINSTALL_NOT_ALLOWED

If you need to uninstall such updates use the Dism. Exe utility available from Windows 7

Uninstall two named updates. No reboot

ABC-Update.exe /S:WSUS /A:UnInstall /R:N /K: KB2620704,KB2690533

```
C:\Administrator C\windows\system32\cond exe

C:\ABC-Update.exe /S:\BSUS /A:\UnInstall /K:\KB2620704,\KB2690533

Windows Update Version: 7.5.7601.17514

Update API Version: 6.0

Action : UnInstall
Server Type: \BSUS
Query : Type='Software' AND IsHidden=0
KB : 2620704
KB : 2620704
KB : 2620704
Connecting to \BSUS

Installed Security Update for Windows 7 for x64-based Systems (KB2690533)
Installed Security Update for Windows 7 for x64-based Systems (KB2690533)
Updates will be uninstalled now

Start : Security Update for Windows 7 for x64-based Systems (KB2690533)
Status : Succeeded, Reboot needed
Start : Security Update for Windows 7 for x64-based Systems (KB2690533)
Status : Succeeded, Reboot needed
At least one update require a reboot.
```

Filter options

Filtering by Category

Updates are grouped into Categories, and it is possible to filter by Category. And we can filter on these categories with the /C: switch

The switch accept a comma separated list of categories

Like: ABC-Update.exe /C: FeaturePacks, SecurityUpdates, UpdateRollups

Available categories are:

Application

Connectors

CriticalUpdates

DefinitionUpdates

DeveloperKits

FeaturePacks

Guidance

SecurityUpdates

ServicePacks

Tools

UpdateRollups

Updates

Filtering by KB number

Each update has a number in the MS Knowledge Base library. And we can filter on these numbers with the /K: switch

The switch accept a comma separated list of KB numbers Like: ABC-Update.exe /K: KB2631813,KB2231652,KB2243533

Use a "-" sign in front of a KB number to exclude updates with this KB number

Like: ABC-Update.exe /K:- KB2631813,KB2231652,KB2243533

Filtering by Type

Updates comes from Microsoft as two types, "Software" or "Driver"

The /T: switch determines which type you will be working with. Default is "Software"

The switch accept a comma separated list of update types

Like: ABC-Update.exe /T: Software, Driver

Filtering by Name / Title

Updates can be selected form their title.

Use the /N: switch to specify a pattern to search for.

Difference between uppercase and lowercase characters are ignored.

- * Matches anything
- % Matches one character
- # Matches one digit

The switch accept a comma separated list

Like: ABC-Update.exe /N: *.NET*,*Microsoft Office*2010*

Use a "-" sign in front of a title pattern to exclude updates with this title match

Like: ABC-Update.exe /N: *.NET*,-*Microsoft Office*2010*

Filtering by Date

Some of us do not want to install the latest updates. With ABC-Update you can select updates based on a date interval. Like for instance "all updates more than 30 days old"

Controlled by the /D: switch

Output from ABC-Update.exe /: D *,-30

Filtering by query string

ABC-Update form and send queries to the relevant update server to select the collection of updates that will be listed, installed, or uninstalled

The available switches to select updates should cover most needs so that you will not need to learn about formatting query strings, but you have the freedom to define the query string yourself if you want.

One example of a query string matching what MS describes as "Express Updates" are: /Q:"Type=Software AND isHidden=0 and isInstalled=0 and IsAssigned=1"

For more information about formatting queries please visit: http://msdn.microsoft.com/en-us/library/aa386526%28VS.85%29.aspx

Controlling reboots and reboot loops

Use the /R: switch to control reboots after installations or uninstalls

/R:N This is the default. No Reboots /R:Y to reboot one time if any of the installations or uninstalls are requesting this /R:count ie. /R:3

Example:

ABC-Update.exe /A:Install /R:3

This will install updates and reboot if needed by any of the installations. The loop will have a maximum of 3 reboots

After each successful update and reboot, ABC-Update.exe start again and continue execution, until max reboot count is reached, or all updates are installed.

Logging

ABC-Update can log all activity to a file. Logging also works in the cases where you use ABC-Update to control a reboot loop. Then the log file will have data from all iterations.

/Log:

Filename for logging textual output File is overwritten if already exist /Log_Append:

Filename for logging textual output Log data is appended to file if it exist

Examples:

ABC-Update.exe /A:Install /Log: C:\Update.Log Environment variables can also be used

ABC-Update.exe /A:Install /Log: %Temp%\Update_%ComputerName%.Log

eMail status

ABC-Update can send status eMails when finished.

```
[/MailTo:]
    eMail address to receive status when finished
    Comma separated list accepted
[/MailFrom:]
    eMail address to use as originator of status eMails
[/MailServ:]
    Sending SMTP server name or IP address
    Optional specify port number smtp.mydomain.com:25 (Port 25 is default)
[/MailUser:]
    SMTP Username (If sending SMTP server require authentication)
[/MailPwd:]
    SMTP Password (If sending SMTP server require authentication)
```

eMail example

ABC-Update

System: B1476

```
: 14-08-2016 07:50:12
Computer Name
                       : B1476
Windows Update Version: 7.6.7601.23435
Update API Version
                       : 6.0
              : install
Action
Max reboots : 3
Server Type : MS Update
Type
              : Software
Title Include: *
              : Type='Software' AND IsHidden=0 AND IsInstalled=0
Connecting to WindowsUpdate
Missing | 2014-03-21 12:00 | KB2912390 | REV.204 | Security Update for Windows 7 for x64-based Systems
Missing | 2015-03-20 12:00 | KB3035132 | REV.201 | Security Update for Windows 7 for x64-based Systems Missing | 2015-03-20 12:00 | KB3035126 | REV.201 | Security Update for Windows 7 for x64-based Systems
Build download queue
Adding | Security Update for Windows 7 for x64-based Systems (KB2912390)
Adding | Security Update for Windows 7 for x64-based Systems (KB3035132) Adding | Security Update for Windows 7 for x64-based Systems (KB3035126)
Downloading 007 updates...
Download Result: Succeeded
001 Security Update for Windows 7 for x64-based Systems (KB2912390)
002 Security Update for Windows 7 for x64-based Systems (KB3035132)
003 Security Update for Windows 7 for x64-based Systems (KB3035126)
007 Updates will be installed now
* Start | 001/007 | KB: 2912390 | Security Update for Windows 7 for x64-based Systems (KB2912390)
  Status | Succeeded
* Start | 002/007 | KB: 3035132 | Security Update for Windows 7 for x64-based Systems (KB3035132)
  Status | Succeeded, Reboot needed
* Start | 003/007 | KB: 3035126 | Security Update for Windows 7 for x64-based Systems (KB3035126)
  Status | Succeeded, Reboot needed
Status
Successes : 3
Failures: 0
Reboot requests: 2
Booting in 30 sec. at 14-08-2016 08:29:51
```

Exit actions

When the program has finished (Maybe after a series of reboots) you can control what the ABC-Update tool should do next.

/Exit:

Default "Nothing"

Valid actions: Nothing | Logoff | Sleep | Hibernate | Restart | Shutdown

Example:

ABC-Update.exe /A:Install /R:3 /Exit: Sleep

Return Codes

When the program exits it sets one of these return codes.

0: successful, no reboot required

1: successful, reboot required

2: at least one error occurred, no reboot required

3: at least one error occurred, reboot required

11: no updates downloaded

12: error querying MS Update

13: error querying managed server

20: Syntax Error

50: reboot/shutdown initialized successful

51: Reboot cycle successfully initiated

60: No privileges to install updates

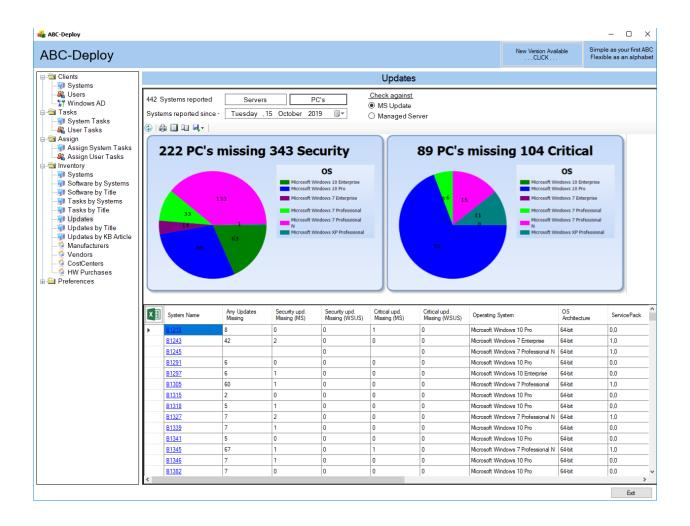
When used together with ABC-Deploy

ABC-Update also has a sister tool named ABC-Deploy

It is a software deployment and inventory tool for Windows and use a policy-driven approach to distribute software or any other scriptable tasks to Windows endpoints. And <u>ABC-Deploy</u> is also packed with inventory features and are capable of reporting on patches installed or missing.

<u>ABC-Deploy</u> is a commercial tool for Windows AD shops scaling to thousands of computers, and it is completely free with all pro features for smaller networks. Compare versions in this table.

New from version 2.2.2. where pc's also have the agent from ABC-Deploy installed we deliver all data collected by ABC-Update to the ABC-Deploy SQL DB. And all this nice data about updates are then used inside ABC-Deploy for reporting a consolidated view, vith options to drill down in the data



Click to download ABC-Deploy